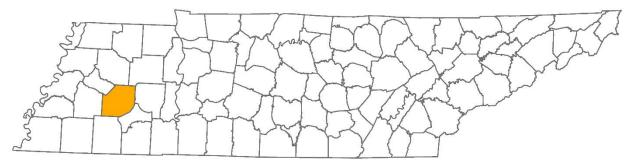
Contribution of Agriculture to the Madison County Economy David W. Hughes, Professor and Greever Chair, dhughe17@utk.edu, 865-974-7463 Department of Agricultural & Resource Economics 2023



This publication provides estimates of the total (multiplier-based) economic impact of agriculture in **Madison County** based on 2021 data.¹ This analysis accounts for the total effect of county agriculture throughout the local economy. Economic impact is measured in terms of 1) output or revenue (the value of sales of all local goods and services) and 2) employment.²

DEFINITIONS

Agriculture: Crop and livestock production (i.e., farming); food and fiber processing such as ice cream plants and textile mills; farm inputs such as fertilizer plants and feed mills; and forestry-based products such as sawmills and paper mills.

Multiplier Effect: Impact on the non-agricultural part of the economy. Examples of the multiplier effect include farmers and other agricultural businesses purchasing local inputs (e.g., utilities), and local spending by agricultural workers and owner-operators.

Output: Revenue (value of sales) of all local goods and services.

For Madison County in 2021:

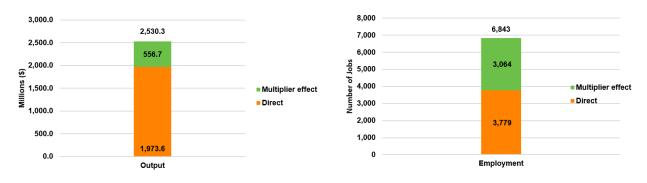
1) Total direct agricultural output is estimated at **\$1,973.6 million**. With multiplier effects, agricultural output has a total estimated economic impact of **\$2,530.3 million**. These results mean that for every dollar of direct output from agriculture, the total economic impact on the county's economy is **\$1.28** (i.e., the **2,530.3** divided by the **1,973.6**) (Figure 1, "Output").

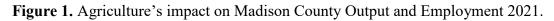


¹ Additional information regarding county farming can be found in the most recent (2017) Agricultural Census.

² See Hughes (2018) for an explanation of the model used.

2) **3,779** workers are employed in county agriculture. With multiplier effects, an estimated **6,843** jobs are generated by county agriculture, or one direct agricultural job leads to **1.81** jobs (i.e., **6,843** divided by **3,779**) in the county (Figure 1, "Employment").





The *output multiplier* is **\$1.28**. A dollar of output in agriculture leads to **\$1.28** in county-level output (i.e., the dollar plus the **\$0.28** multiplier effect).

The *employment multiplier* is **1.81**. A job in agriculture leads to **1.81** in county-level jobs (i.e., the job plus the **0.81** multiplier).

References

Hughes, D. 2018. "A Primer in Economic Multipliers and Impact Analysis Using Input-Output Models." University of Tennessee Extension Bulletin Publication W 664. June. https://extension.tennessee.edu/publications/Documents/W644.pdf

Acknowledgments

We would like to thank Brad Wilson, IT Analyst III, Department of Agricultural and Resource Economics, and Alaina C. Boyd, Extension Assistant, and Rob Holland, Extension Specialist & Director, both with the Center for Profitable Agriculture, for their assistance with this report.



UTIA.TENNESSEE.EDU

Programs in agriculture and natural resources, 4-H youth development, family and consumer sciences, and resource development. University of Tennessee Institute of Agriculture, U.S. Department of Agriculture and county governments cooperating. UT Extension provides equal opportunities in programs and employment.